# LOCAL CONTROL & ACCOUNTABILITY PLAN 2024-2025

FARNHAM ELEMENTARY Update & Next Steps

Amy O'Hehir • 10.17.2024



### Farnham at a Glance



### **381 Students enrolled**

- 24% Asian
- 33% Hispanic
- 24% White
- 3% Black or African American
- 16% Two or more races
- 22% Socioeconomically Disadvantaged





## LCAP GOAL 1: HIGH ACADEMIC ACHIEVEMENT














#### Spotlight on CAASPP ELA 2023 - 2024

The scores are not just numbers. They represent real students, each with unique stories, challenges, and potential.

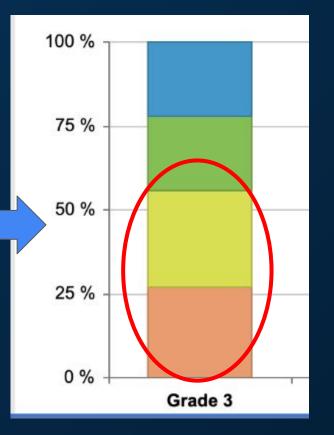


#### 55.9 % performing below grade level

#### The students' story

- 26% are English Language Learners
- 13% are ELPAC level 1 and 2
- 31% are hispanic
- 60% missed meeting standard by less than 10 points

55.9% performing below grade level



#### A Plan for Improvement

- More ISS Services
  - We have been able to double the amount of students in 3rd 5th grade receiving intensive reading instruction.
- More aide time
  - For the first time we have added an additional aide to be in the 4th - 5th grade classes for 1 hour a day to support differentiated instruction.

#### Common Strategies

- This year each grade level is committed to giving the same agreed upon formative weekly assessment for student centered conversations
- Each grade level has committed to using the Benchmark ELD support curriculum
- $\circ$  All staff will use the 7 hip pocket tools from GLAD
  - Less than half our staff are GLAD trained due to tenure requirements





## LCAP GOAL 2: EFFECTIVE LEADERSHIP, TEACHING & LEARNING











### **Effective Leadership, Teaching & Learning**

#### **Farnham Continues to Shine**

- General Education
  - 8 New Teachers
    - Regular new teacher meetings
    - 3 experienced
    - 5 in induction program (3 in year 2)
  - 10 Veteran Teachers
    - Mentoring & Coaching Opportunities
- Special Education
  - SDC TK/K Classroom
  - Farnham SpEd Team essential for school success











## Effective Leadership, Teaching & Learning

#### **Farnham Continues to Shine**

- Grade Level Professional Learning Communities focused on:
  - Teacher efficacy
  - Data driven decision making for intentional interventions and instruction
  - ELA interventions designed & monitored with intention
  - High-quality differentiated instruction for all students
  - ELD instruction
  - Benchmark Professional Development
  - GLAD Refresh Sessions = GLAD strategies in all classrooms
- Ed Services
  - Instructional Specialist Support
    - Ongoing instructional practices
    - Ongoing support of Instructional Support Specialist Team (ISS)
      - 44 students currently being supported in Tier 2 Reading Intervention
    - PLC design, planning, and implementation
    - Teachers observing teachers
- Restorative Practices Reboot with The Town Project
- Breathe for Change







## LCAP GOAL 3: POSITIVE SCHOOL ENVIRONMENT, CLIMATE & CULTURE











### **Farnham Environment Climate & Culture**

#### Keeping a Pulse

- CSD Local Assessments
  - FastBridge
    - SAEBRS (TK- 5th Grade Teacher Evaluation)
      - Social, Academic, & Emotional Behavior Risk Screener
    - mySAEBRS (2nd-5th Grade Self Evaluation)

#### • Chronically Absent Students

- Interventions will continue to be a focus
  - Mailed Letters
  - Phone Calls & In person meetings
  - Home Visits

#### • EDUClimber

- Behavior Referrals
- Ongoing Kelvin Check-ins
- School Climate Surveys
- Thought Exchange









### **Positive Environment, Climate & Culture**

#### **HIGHLIGHTS & CONTINUED ACTIONS**

#### • Counseling

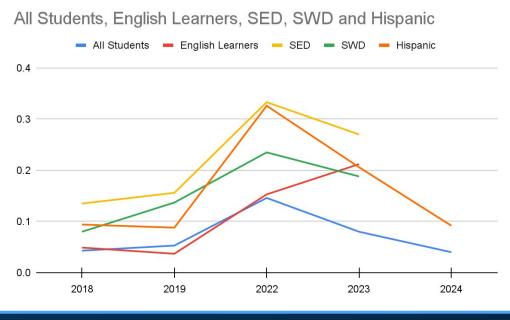
- 100% of our high risk students are receiving services
- 30 Students served Superflex
- Groups and Individual counseling being provided
- Additional Classroom Support
  - Kindergarten, First & Second Grade Aides
  - Fifth Grade Aide to support large class sizes
- Positive Behavior Intervention Support
  - Farnham Three Personal Standards
    - Solve Problems Make Good Decisions Show Respect
  - Daily Morning Announcements
    - Aligned to weekly Second Step focus
    - Daily mindfulness Mindful Moment
  - Restorative Justice
    - Classroom Community Building Circles
- Lunchtime supervision ratios increased 8 Noon Duty Supervisors
- Valley Sports continues to provide daily lunchtime activities
- Track Pack started on Tuesday!
- Student Leadership Opportunities
- School Community Events & Field Trips





### **Positive Environment, Climate & Culture**

#### **Chronic Absenteeism**



Additional Targeted Support and Improvement

- Most absences occur on Mondays and Fridays
- All Independent Study Requests are for Travel



## LCAP GOAL 4: STRONG FAMILY & COMMUNITY ENGAGEMENT











### Strong Family & Community Engagement

### **Parent Perspective**

#### **Community Involvement**

- Volunteers are back!
- Home & School Club Board fully staffed
- Events:
  - Back to School at Houge Park
  - Pumpkin Walk: Planning in progress
  - Classroom Volunteer
    Opportunities
- Falcon Fab Lab: 37 volunteers trained
- Farnham Garden
- Project Cornerstone support

#### **Family Engagement**

- 98% of families attended Back to School Night
- 96% of families attended goal-setting conferences
- SSC/ELAC: 7 community members
- Translation services used by all teachers

#### **Expanding Educational Events**

- Family Education Nights:
  - Literacy Night
  - Math Night
  - Science Night

### **Questions?**





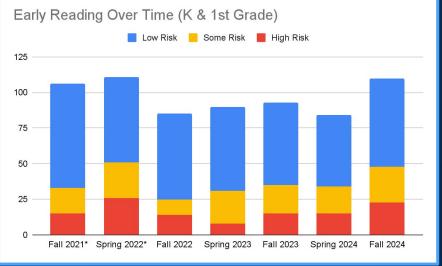




### Thank you!



### Farnham FastBridge English Language Arts



#### \*TK Data included

- Phonics •
- Phonemic Awareness
- Fluency

- Comprehension
  - Vocabulary

 $\bullet$ 

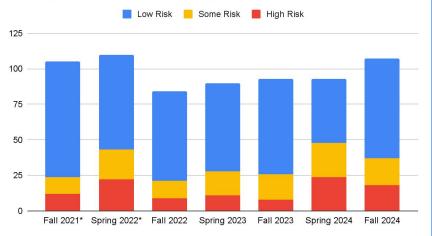
- aReading Over Time (2nd 5th Grades) On or Above Low Risk Some Risk High Risk 100% 75% 50% 25% 0% Fall 2021 Spring 2022 Fall 2022 Spring 2023 Fall 2023 Spring 2024 Fall 2024
  - **Phonics**  $\bullet$
  - Phonemic Awareness
  - Fluency ۲

### LCAP GOAL 1: High Academic Achievement Farnham CAASPP Historical ELA Trends

SBA ELA Change Over Time Percent Met or Exceeded Standard Grades 3-5							
2017	2018	2019	2022	2023	2024		
62%	64%	60%	66.67%	67.02%	60%		



#### Farnham FastBridge Math



۲

 $\bullet$ 

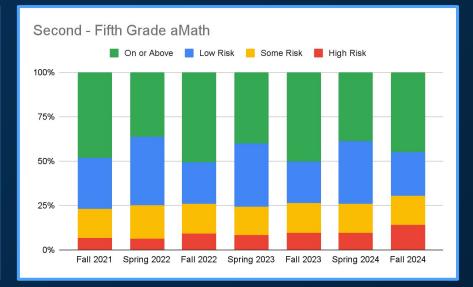
Cardinality

Basic +/-

#### Kindergarten & First Grade Early Math

#### \*TK Data included

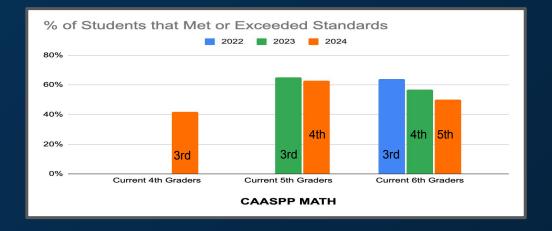
- Number Identification
- 1:1 Correspondence
- Counting



• Grade Level Standards

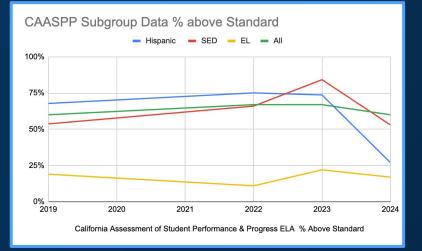
#### Farnham CAASPP Historical Math Trends

SBA Math Change Over Time Percent Met or Exceeded Standard Grades 3-5							
2017	2018	2019	2022	2023	2024		
54%	65%	59%	60%	65.63%	52%		



#### **Historical Testing Trends for Target Groups**

#### **CAASPP ELA**



#### FastBridge aReading

